# Virtual Chemistry Lab.

Supervised By: Dr. Hanal AbuZant.

Direct By: Horia Mahmoud & Saja Jaber.

### Introduction:

\*Virtual chemistry lab is an educational site specializing in chemistry where a student performs a chemical experiment virtually.

\*The site also contains many services and features that help the user while he is on the site.

### Motivation:

\*Not finding a place to conduct a chemical experiment or needing permission to enter a chemical laboratory is a problem for chemistry lovers.

\*Owning a site like ours saves time and effort for these students as they only need to sit in front of their computer screens to conduct the chemical experiments they love.

### Features:

- \*Security
- \*User-friendly GUI
- \*Calendar.
- \*Waiting Room.
- \*Meeting Room.

### Features:

- \*Quiz.
- \*Posts.
- \* Simplicity.
- \*Share Screen /Audio/Camera.
- \*Reliability
- \*Close to real.

# Used Technologies:

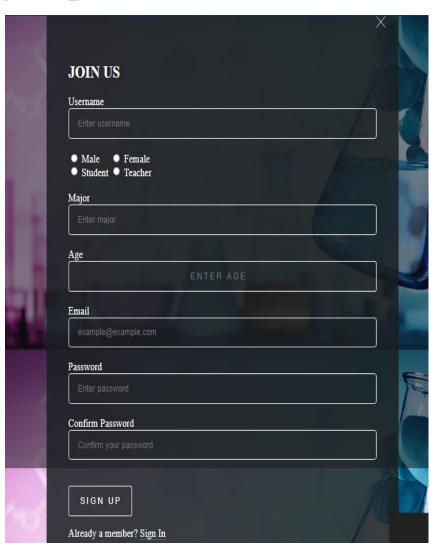
- \*Unity Platform.
- \*PHP Storm.
- \*SQL Database.
- \* SMTP protocol for mail.
- \*Full Calendar.

How does it work?

## Login & Sign up

\*In this page ,the user could has an account in our website even if he is a teacher or student by entered his information(username ,gender ,type, major ,age, password, email, confirm password).

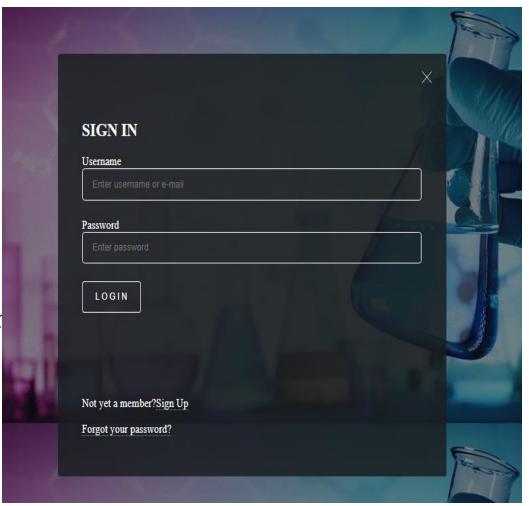
- \* All of this information is required.
- \*We validate email pattern to be accurate and valid



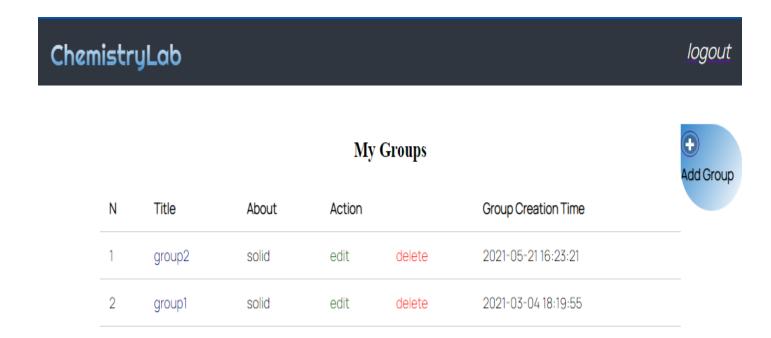
## Login & Sign up

\*After registration the user could use his/her email and password to enter the website.

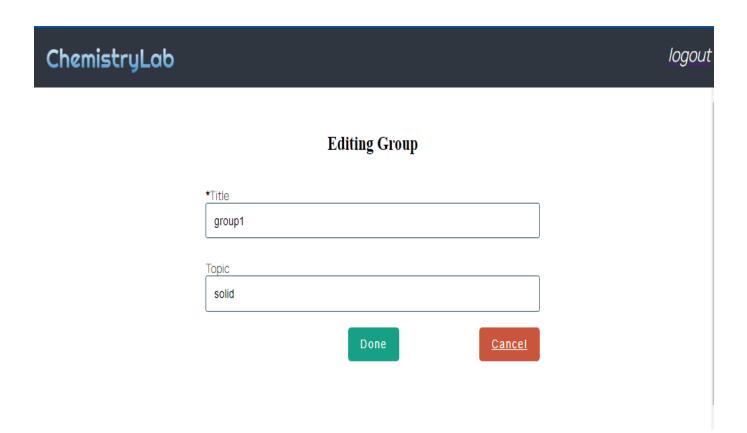
\*if the user forgot his/her password ,he can recover it and changed it with the new or receiving a message from the website to his/her email.



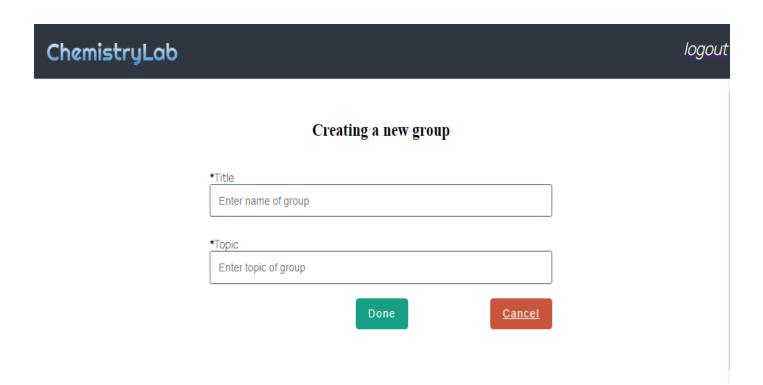
### "Teacher" Add/edit/Delete Group



### "Teacher" Edit Group



### "Teacher" Edit Group



### "Student" Cancel/Join Groups

#### ChemistryLab

logout

Search here

#### Groups

Title	About	Teacher	Action	Group Creation Time
group2	solid	dana	Join	2021-05-2116:23:21
lab4	gas	hoorn	Join	2021-02-18 11:29:41
lab9	gas	hoor	Join	2021-02-09 19:46:16
lab8	solid	hoor	Join	2021-02-09 17:29:33
lab7	solid	hoor	Join	2021-02-09 17:06:55
lab5	gas	hoor	Join	2021-02-09 17:04:29
Chemistry lab1	gas	saja	Join	2021-02-09 17:03:55

# Groups Search "Student"

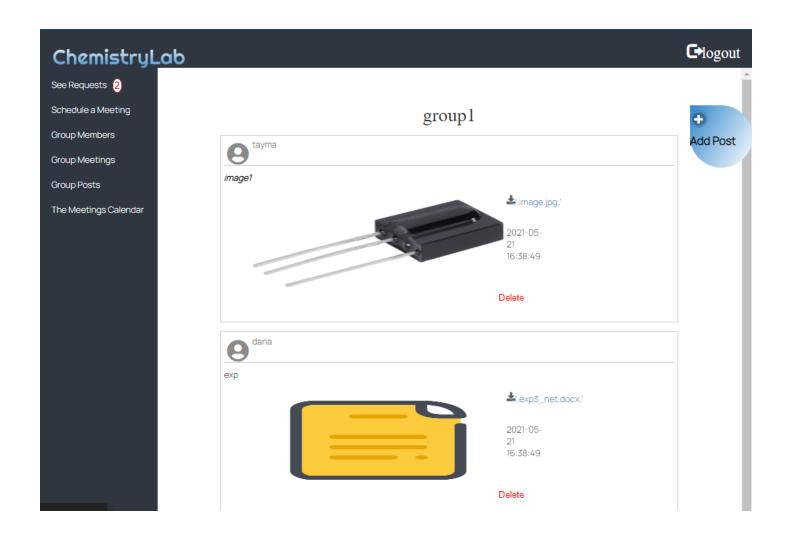
ChemistryLab

**q** search for Groups

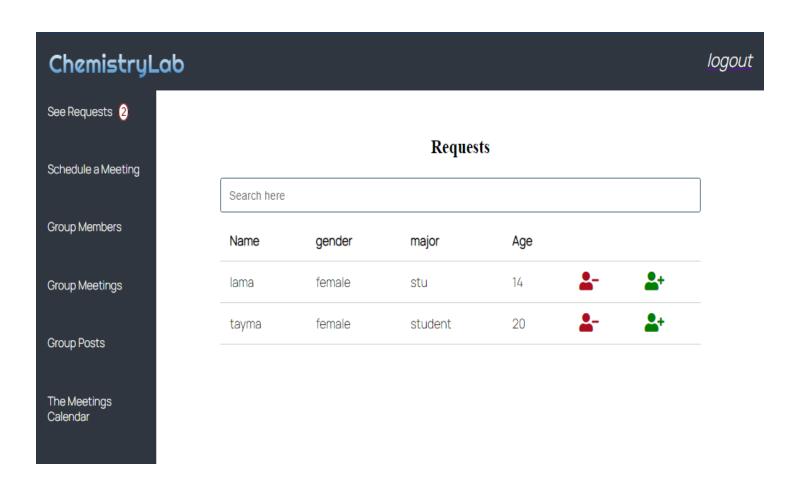
#### My Groups

N	Title	About
1	group1	solid

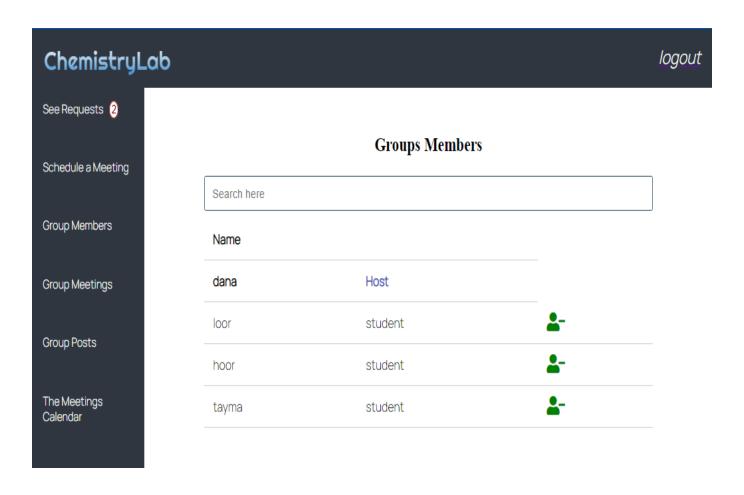
### **Posts**



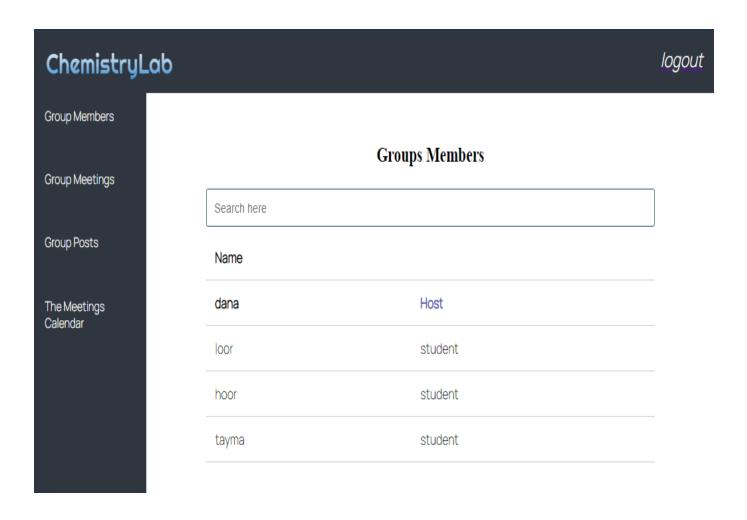
# Teacher Accept/Reject Request



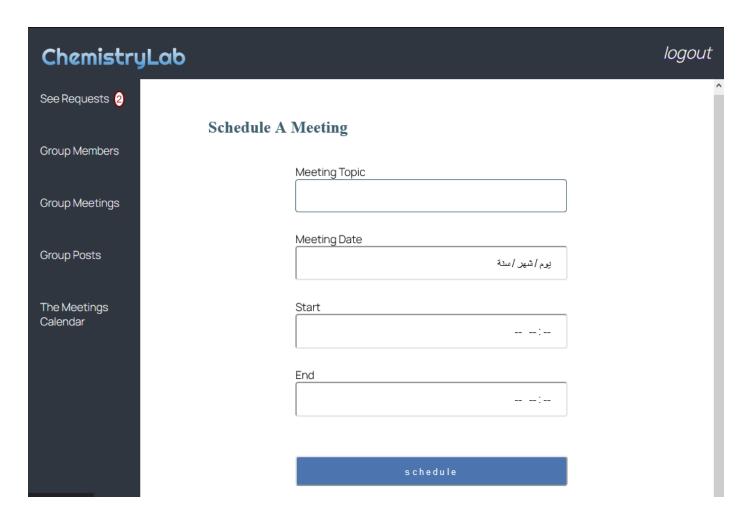
# Group Members "Teacher"



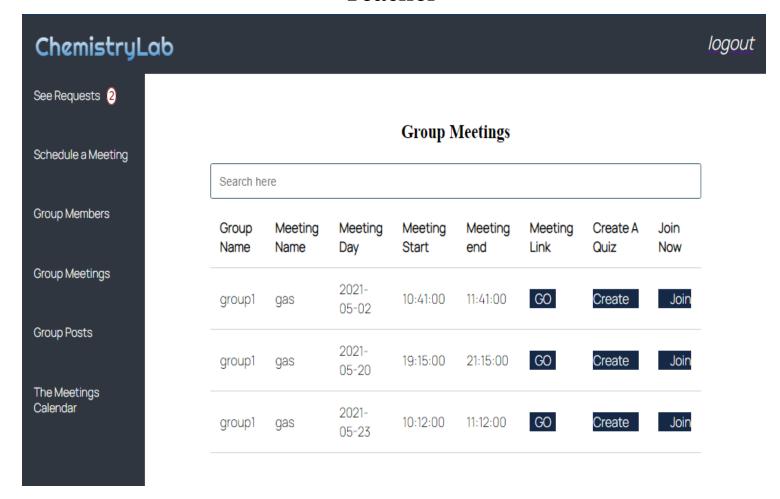
# Group Members "Student"



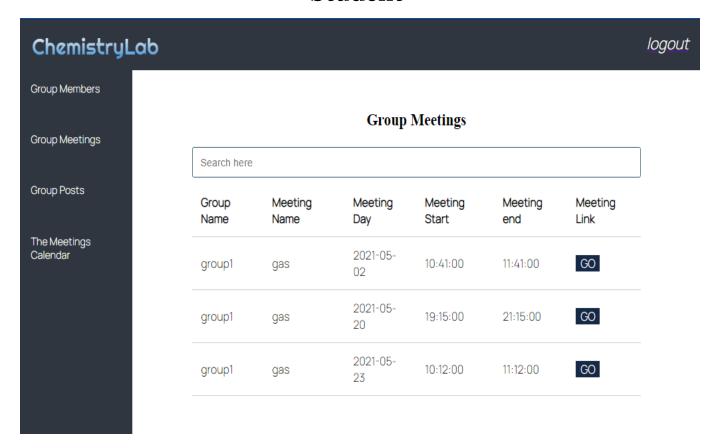
# Schedule Meeting "Teacher"



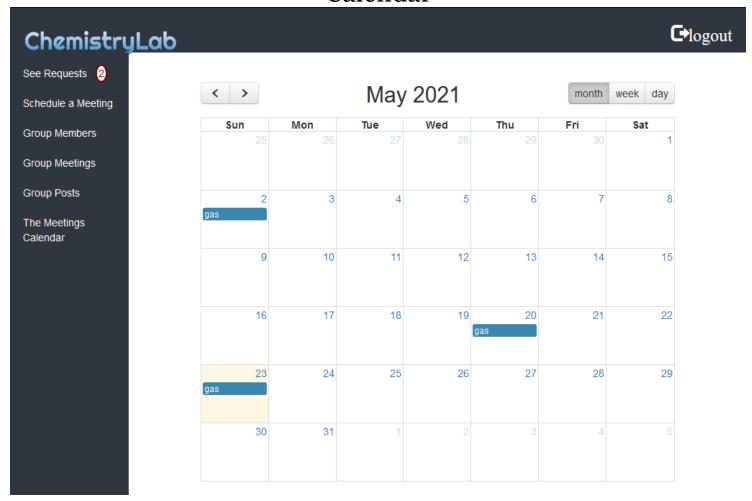
# Group Meetings "Teacher"



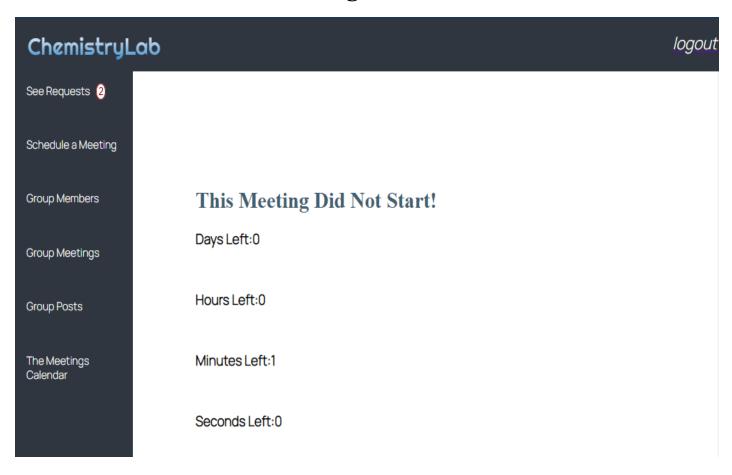
# Group Meetings "Student"



### Calendar



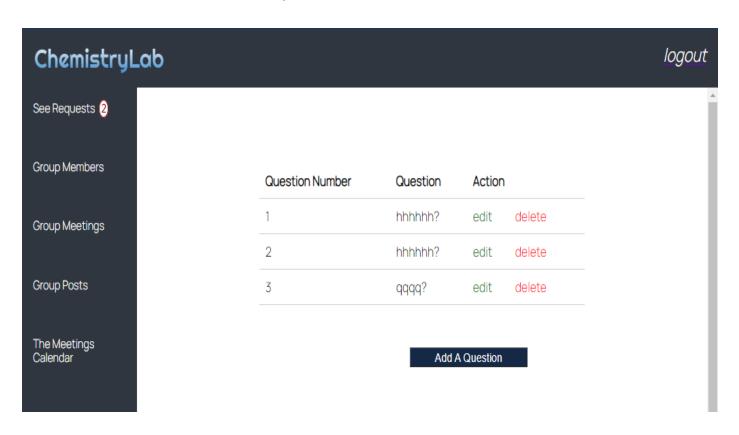
### Waiting Room



### Waiting Room



# Create Quiz "Teacher" Edit/Delete Question



### Quiz Add A Question

ChemistryLab

#### Add A Question

Question Number: 4	
Question Text:	
Choice 1:	
Choice 2:	_
Choice 3:	
Choice 4:	_
The Estimated Time:	
weight	
Correct Option Number	
submit Return	

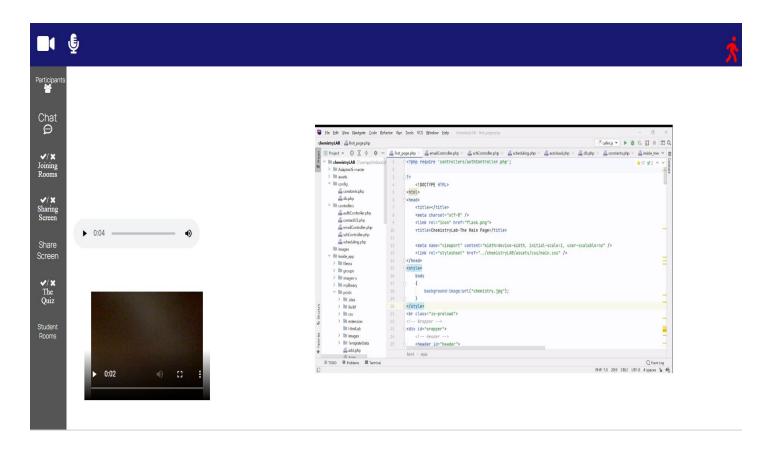
# Meeting Room "Teacher"



# Meeting Room "Student"



### Share Screen ,Join With Audio/ Camera



### **Experiment Room** Call the Teacher/Leave











#### Rules for handling the lab:

- This is our 3d labs, where the user can move inside by dragging with the right mouse button and using the four arrows on the keyboard.
- The tools can be held by using the left mouse button, then drag to the location that you want by moving as we said later.
- Be careful when handling the bottles so that if they move too quickly the liquid may fall out of the container, and if the bottle falls, it may break.
- In order to tilt the bowl, press on the intended container, then press (D), and in the same way open the water tap.
- You can open the cupboard doors by Pointing the mouse.


The other rules are explained in the demo's video



Beakers(big-min) & Petri-dish



Volumetric-flask & Funnel (Big-min)




**Test-tubes** 




Erlenmeyer and Volumetricflask &Graduatedcylinder(B-m)



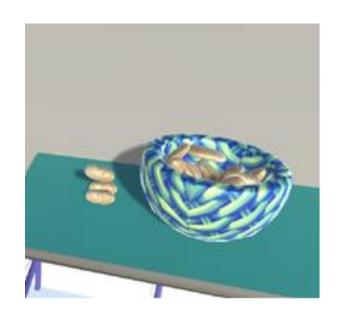
Bunsen Burner



Clock & Extinguisher



Supporter



Potato

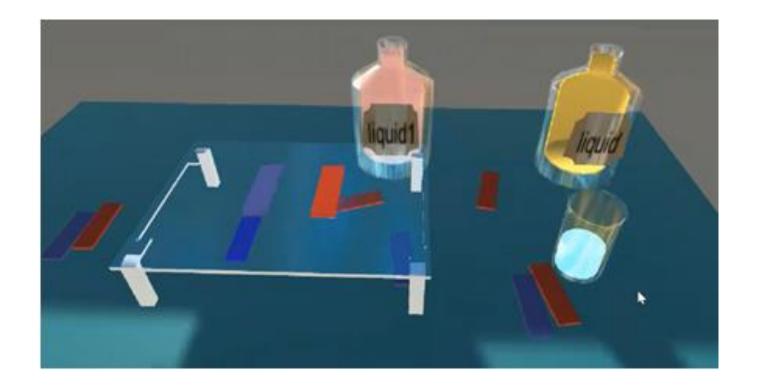


Magnesium Ribbon




Liquid & Solid Bottles

#### Some of Chemical reactions

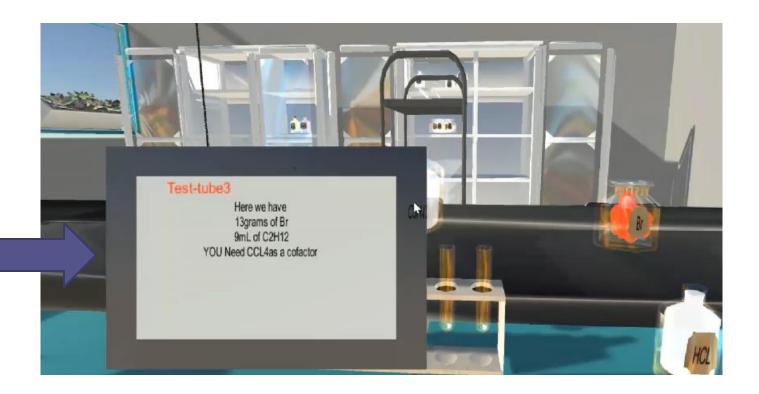


Reactions Detecting Acids & Bases

### Controlling the amount of the consumed materials



#### Chemical reaction needed assistant factor

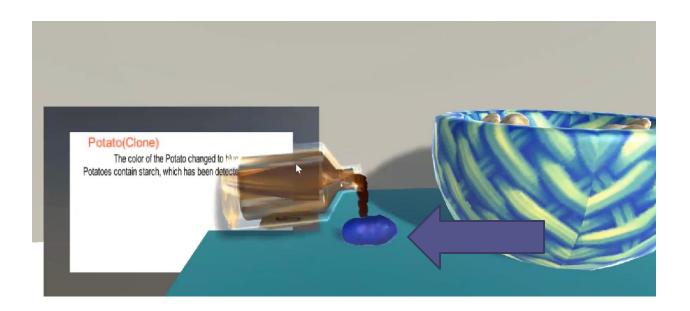


# Show a note of the results of the chemical • reaction and write the equation

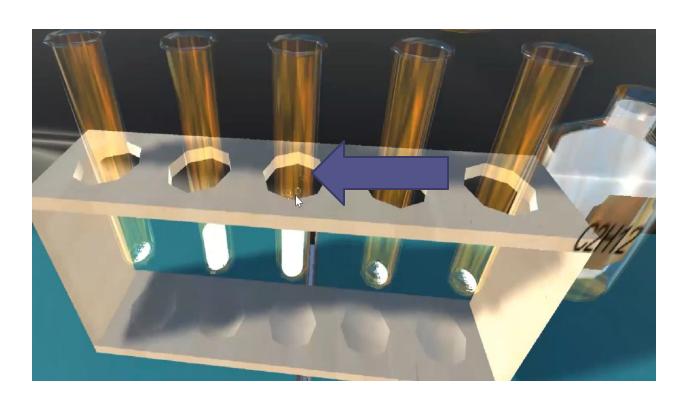


# Indications of the occurrence of the reaction:

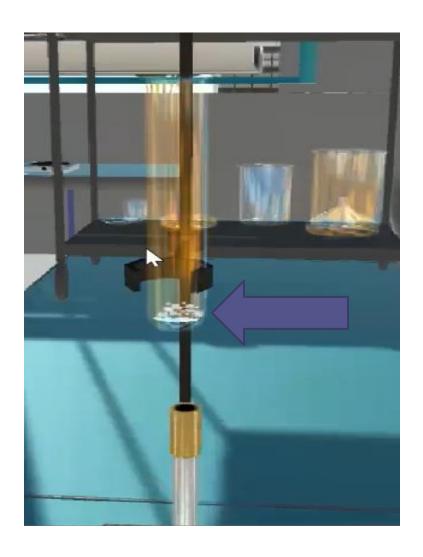
• Change the color contains a starch Change the color of potato indicates that its



• Gas emission
The appearance of bubbles in the reaction indicates a gas emission



• The appearance of a precipitate

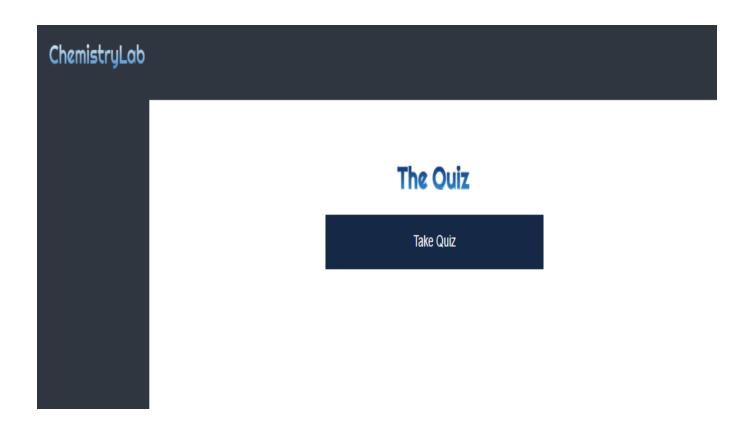


• Heat rise in reactions
The reactions of combustion and heating are accompanied by smoke.

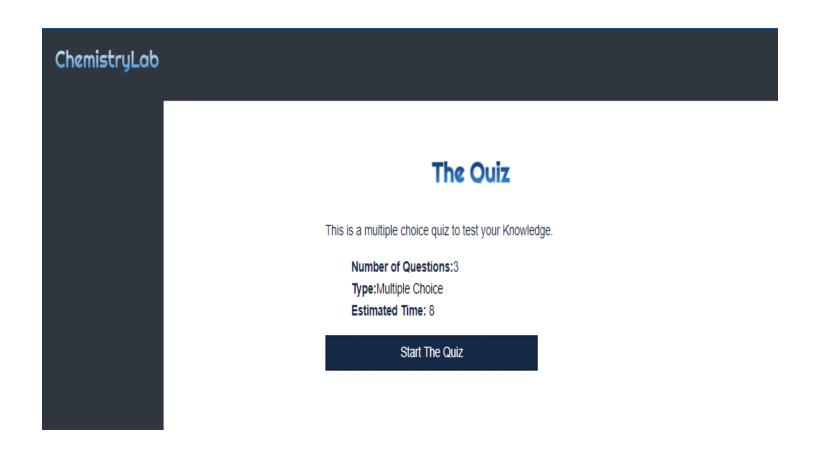




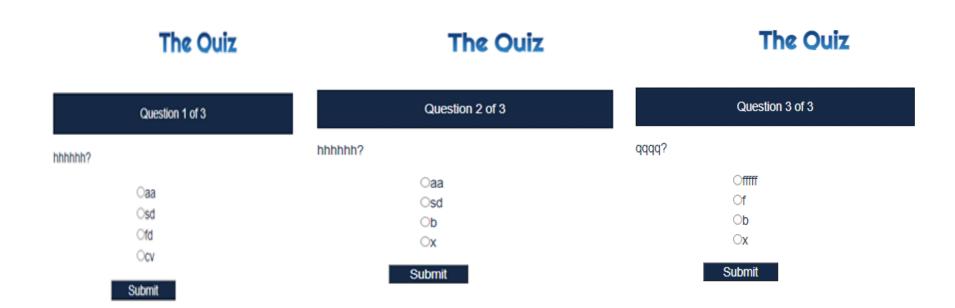
## Quiz Take The "Student"



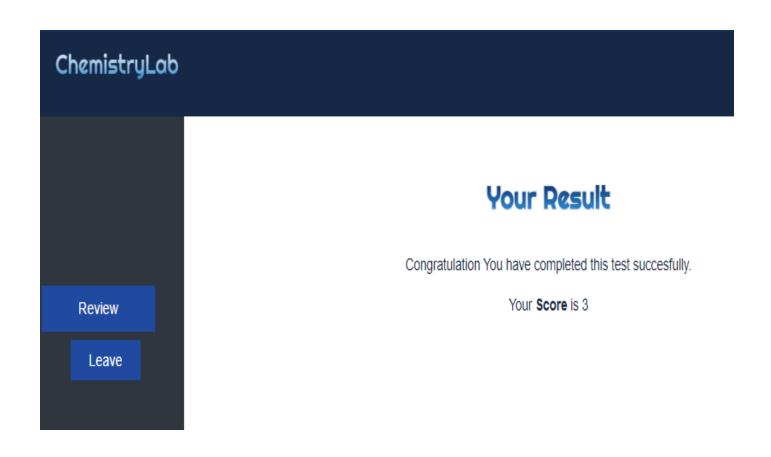
### Know The Information Of The Quiz (#Of Questions ,The Type ,The Estimated Time) "Student"



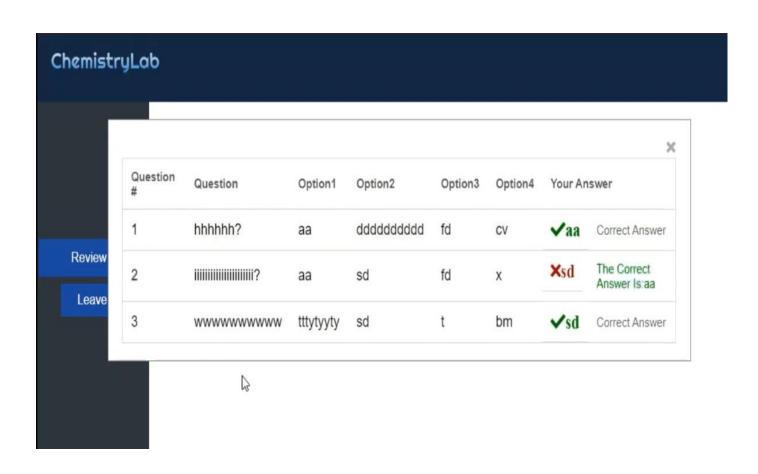
Quiz
Start Solving the questions.
"Student"



## The Quiz Score "Student"



### The Review For The Quiz "Student"



#### Constraints

\*Learn Unity For The First Time.

\*Corona pandemic.

\*Limited educational resources For Unity.

#### Future works

- \* Developing the laboratory to include higher levels and new types of experiments.
- \* Developing the laboratory environment to include other types of laboratories such as the electronics lab.

